



PRODUCT INFORMATION

PCH 1073 Vibration Monitor

PCH Engineering launches new genereration versatile advanced industrial monitor with both high and low frequency bands as well as a vararity of bearing failure detectors like Envelope, Kurtosis and Crest factor.

The PCH 1073 Vibration Monitor is the new generation of high quality low cost vibration monitors, which can be used in various rotating machine applications. The monitor has a permanent accelerometer input channel and several monitors can be connected by RS-485 to offer multiple channels.

The monitor operates within 2 simultaneously running frequency bands configurable from 0.7 Hz up to 11.5 kHz. A primary low-frequency band monitors vibrations according to DIN/ISO 10816. A second multi purpose band offers detectors as RMS, Envelope, Crest factor and Kurtosis, and is ideal for roller bearing monitoring. A range of user selectable filters as well as a selection between acceleration, velocity or displacement is available.

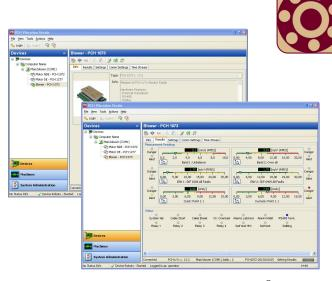
Both bands can also be configured within 0.7 - 1000 Hz making it possible to monitor 2 individual machine components simultaneously, like unbalance frequency and gear mesh frequencies.

PCH 1073 uses only a single sensor point to simultaneously detect both unbalance as well as upcoming bearing failure at an early stage.

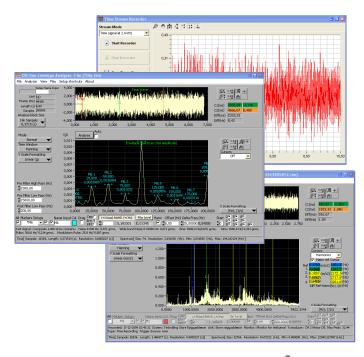
The user software PCH Vibration Studio® offers easy parameter set-up, Time Stream of vibration sequence and includes a bearing database as well as an offline FFT analyzer.



2 of PCH 1073 in IP67 casing



Monitor set-up through PCH Vibration Studio®




Frequency analysis using PCH Vibration Studio®





Technical specifications

PCH 1073 Vibration Monitor





BNC output optional





PCH 1073 Vibration Monitor for DIN rail

Accelerometer and cables

Input channel:

1 voltage signal from 2-wire accelerometer

Accelerometer, 10-500 mV/g, type IEPE (e.g. ICP®):

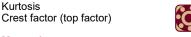
Maximum input,.... ± 5.4 Vp

Band 1 Detectors (0.7 to 1 kHz): True RMS, Peak-Peak or Peak

Band 2 Detectors (1 Hz to 11.5 kHz): True RMS

2 Envelope detectors with user defined filters from 1 - 500 Hz

Crest factor (top factor)



Measuring parameter:

Velocity (mm/s), Acceleration (m/s2, g) or Displacement (µm, mm, mils, g)

Measuring ranges (selectable):

10 or 20 or 50 or 100 mm/s 2.5 or 6 or 12 or 24 m/s²

Frequency ranges (selectable): 10 Hz - 1000 Hz, -1 dB, 24 dB/oct. Optional: 1-1000 Hz, 0.7-10.5 Hz High frequency band 2-11.5 kHz Other filters available upon request

2 selectable DC outputs:

Can be factory configured to 4-20 mA or 0 -10 V. Each output can be assigned to any of the measuring parameters. Output is relative to measuring range. Voltage load: min. 10 kΩ

Current load: max. 400 Ω

Alarm detectors:

Alert and Danger Alarm with adjustable alarm limits

Danger délay time..... 0-100 s. Hang time for Alert and Danger.... 0-100 s.

1 System failure relay with break-function (power fail-safe). 4 relays with breakfunction, can be configured as Alert or Danger relays.

The system failure relay will trip automatically on cable short, cable break and sys-

Alert and Danger relays with selectable Latch or Auto Reset.

Max voltage:.....30 V Max current:.....100 mA

Test function:

Can be activated digitally or by PC. The relays activate after the duration of the Delay time and DC output increases to the specified test level of 1-102 %.

Communication:

RS-232 interface......9 pin SUB-D male RS-485 interface......2 spring terminal Daisy chain, up to 255 units Remote access through the PCH Ether-Bridge® type CHB 11Ž0

Power supply: +24 V DC, ±7 %, max. power cons. 3.6 W

Operating temperature: -10 °C to + 50 °C

Housing:

DIN rail enclosure IP20 Option Aluminium IP67

Dimensions:

On DIN rail:......163x127x66 mm In single IP67 casing:.....270x146x88 mm In double IP67 casing:...378x164x102 mm

Compliance:

CE, Rated according to EN 13849, PL-d

Buffered output from BNC connector

Other 1-Ch PCH Vibration Monitors:

PCH 1072 Mk2 for 2-wire accelerometer PCH 1072 Mk2 for velocity probes PCH 1072 Mk2 for proximity probes

PCH Engineering A/S reserves the right to change all specifications and accessories listed in this sheet without notice.